

Accountability Workbook

READY SET WELLNESS HEALTHY CLEANSE





Are You Ready to Take Your Health to the Next Level?

The purpose of this Accountability Workbook is to help you see results. Whether you're looking for more energy, better digestion, improved focus, or a jump start to weight loss, the Ready Set Wellness Experience and Healthy Cleanse will help you level up your health and elevate your life mentally, emotionally, and socially.

Over the next 30 days, this workbook will require:

RSW INITIAL PREP

20 minutes to complete your assessment, measurements, goals, and intention before you start DAILY 3 minutes to record your habits daily

WEEKLY

5 minutes to record your weekly health changes

You deserve to live the life you've always wanted and feel your healthiest.

You can radically change the way you feel. You just need to start!

We're here to help guide you along the way.

Set Your Intention

In order to be truly happy, healthy, strong, and fit in all areas of your life, you have to live according to your most deeply held values. When your goals are aligned with your values, life and good health flow almost effortlessly – mind, body, and spirit. Knowing the core reason behind why you want to achieve your goals can help give you the motivation and determination to make them a reality. When you understand why your health goals are important to you, you can create clear, focused goals that are achievable.

Why are you participating in the Ready Set Wellness Experience and the Healthy Cleanse?

CHECK ALL THAT APPLY	
Increase energy	Improve mental/emotional well-being
Improve strength	Improve digestive health
Lose weight	Improve happiness
Build self-esteem/confidence	Support overall health
Improve health	Additional reasons

My WHY

The goal of this worksheet is to identify your core beliefs, the deep values behind why you want to complete the Ready Set Wellness Experience and achieve your health goals. This '5 why' process may uncover surprising motivations you didn't know existed. It may take you more or fewer than 5 whys.

$\bigcirc 1$	
WHY DO YOU?	START WITH A WHY YOU CHECKED OFF FROM THE PREVIOUS PAGE OR THE REASON YOU STARTED THE RSW EXPERIENCE
	EXAMPLE:
02 why do you?	Why do I want to improve my health and lose weight? Because I want to fit into a smaller size of jeans.
	Why do I want to fit into
07	a smaller size of jeans? Because when I look good, I feel good about myself.
03 why do you?	
	Why do I want to feel good about myself?
	Because when I feel good about myself, I feel more confident and capable.
\mathbf{O}	
O4 WHY DO YOU ?	Why do I want to feel more confident and capable?
	Because when I feel more confident and capable, I will participate in activities with my kids that I've avoided before.
05 why do you?	Why do I want to participate in activities I've avoided with my kids?
	Because I want to be able to relate to my kids and be actively involved in their lives.

Set Your Goals

What's your short-term, 30-day goal?

What's your long-term health goal? (6 months or longer)

REMEMBER TO WRITE A <u>SMART</u> GOAL: SPECIFIC, MEASURABLE, ACTIONABLE, REALISTIC, TIME-BASED.

How will completing the RSW Experience and completing your short-term goal serve as a foundational stepping stone in helping you achieve your long-term health goal?

> SHARE YOUR GOALS WITH YOUR AMBASSADOR TO SEE HOW HE/SHE CAN HELP SUPPORT YOU.

Visualize

Sit down in a quiet space, close your eyes, and visualize what your life will look like when you make these health changes.

How will finishing your Ready Set Wellness Experience and reaching your long-term health goal impact your life, and help you take all areas of your health to the next level? How will you feel? Will it open new opportunities, help you learn healthy habits, or improve your self-confidence or well-being? How will your life be different than it is now? How will you feel?

 Make sure to share your goals and intention with your Ambassador. He/she can guide you throughout the process and provide support and encouragement to help you reach your goals!

Assessment

Be honest with yourself! Taking this assessment is a good indicator of where you are on your health journey, and it can help you see your progress as you complete your Ready Set Wellness Experience.

If you experience any of the concerns in the assessment, our goal is for you to optimize your health by helping you create healthy habits. Increased consumption of whole, nutrient-dense foods, decreased intake of processed foods, more physical activity, and creating a healthy relationship with food along with high-quality, sciencebacked supplements can help you become your healthiest self. You just have to start! You may be surprised how many of your concerns improve in this short period of time.

USE THE FOLLOWING RATING SCALE:

- 0 = Never or almost never have the concern
- 1 = Occasionally have it, effect is not severe
- 2 = Occasionally have it, effect is severe
- 3 = Frequently have it, effect is not severe
- 4 = Frequently have it, effect is severe

ENERGY LEVELS	BEFORE	AFTER	DIFFERENCE
Occasional fatigue or tiredness			
Occasional stress			

DIGESTION	BEFORE	AFTER	DIFFERENCE
Nausea			
Irregularity			
Feeling bloated			
Belching or passing gas			
Occasional indigestion			

EMOTIONS	BEFORE	AFTER	DIFFERENCE
Feeling stressed			
Irritability / Grumpiness			

JOINTS AND MUSCLES	BEFORE	AFTER	DIFFERENCE
Discomfort			
Stiffness			
Limitation of movement			

MIND	BEFORE	AFTER	DIFFERENCE
Poor concentration			
Lack of focus			
Forgetfulness			

SKIN	BEFORE	AFTER	DIFFERENCE
Blemishes or breakouts			
Dry skin			
Skin Irritation			

WEIGHT	BEFORE	AFTER	DIFFERENCE
Cravings for sweet or salty foods			
Bloating			
Difficulty losing weight or inability to maintain a healthy weight			

OTHER	BEFORE	AFTER	DIFFERENCE
Difficulty sleeping			
Eating under stress			
Low energy			

Measure Your Progress

The Ready Set Wellness Experience was designed to take not only your physical health but all aspects of your health to the next level. Weight is not always the best indicator of progress; that's why taking body measurements, taking before and after pictures, and logging how you feel each day are important for tracking your progress and understanding how your body composition is changing as well as how your physical activity and dietary changes are affecting you from a holistic viewpoint.

Take your measurements before you begin your Ready Set Wellness Experience and after day 30. For consistent tracking, measure and weigh yourself each week at the same time of day. We recommend doing this in the morning after you use the bathroom and before you eat.

Starting Date _____

Progress Picture Tips

Before and after pictures are some of the best success indicators; the scale doesn't always accurately reflect how your body is changing.

Wear form-fitting activewear or swimwear. Your stomach area should be visible – this is a great indicator of weight loss and/or muscle gain.



Stand in front of a plain wall and take your picture in the same spot for each picture.

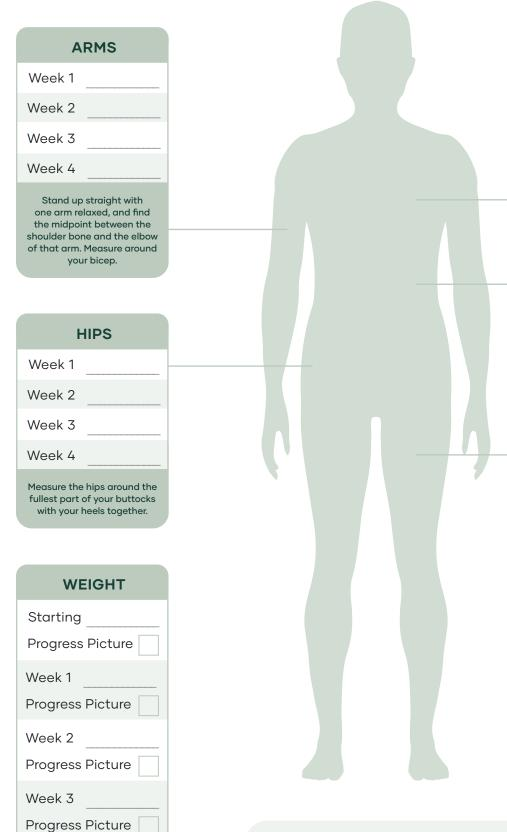


Try to take your photo in natural daylight. If that's not possible, stand in a well-lit room with as much light as possible.



Stand up straight with your shoulders back and down and arms relaxed at your sides. Recreate the same pose each time.

SHAKLEE WELLNESS JOURNAL



Week 4

Progress Picture



WAIST Week 1 Week 2 Week 2 Week 3 Week 4 Measure your waist without holding the tape too tightly or too loosely. Your waist is the narrowest part of your

trunk, or approximately 1 inch above your belly button.

THIGH		
Week 1		
Week 2		
Week 3		
Week 4		
Look for the midpoint		

Look for the midpoint between the lower part of the glutes and the back of the knee, or use the widest part of the thigh.

Total Weight Lost Total Inches Lost

Why Cleansing?

The Cleanse is a great way to jump-start your health, detox your body, and help you reset physically and mentally.

There are many ways to cleanse your body, from the simple to the extreme. The Healthy Cleanse is a simple way to gently reset the digestive system, and support detoxification and digestion processes, emphasizing clean, easy-to-digest whole foods.



What's in the Cleanse?



*Based on a 7-day pilot study conducted by three Shaklee Ambassadors – a medical doctor and two nutritionists – under the supervision of Shaklee Medical Affairs.

What to Expect on the Healthy Cleanse

Cleansing can be intimidating. You may assume that in order to detox, you have to starve yourself by drinking only green juice for weeks. Lucky for you, that's not the case!

Although this Cleanse is gentle, any cleanse can be taxing physically and emotionally due to the nature of the detoxification process. We recommend choosing a week that's not super busy and hectic. That way, you can focus your energy on rejuvenating your mind and body. If you're taking medication or have chronic health conditions, consult with your doctor before starting the Cleanse.

> Unlimited amounts of cleanse nutrition; you shouldn't be hungry! Eat at least every 2 hours and GRAZE ALL DAY – cut up vegetables and fruits before you start for extra convenience.

Eat at least every 2 hours.

Eat fruits/vegetables all day. These can be raw, steamed, or sautéed. Aim for 2/3 vegetables and 1/3 fruit.

Drink at least 8–10 glasses of water each day. Water flushes toxins from your system.

We recommend a large salad with full-fat dressing or vegetable stir-fry with a starchy vegetable for the evening meal.

Foods to Avoid

Animal protein Caffeine Refined sugar Gluten Alcohol Dairy Processed foods Tobacco

Foods to Embrace

Vegetables

Fruits

Herbal or decaffeinated teas

Filtered water

Fresh vegetable juices or, even better, eat whole fruits or vegetables

All herbs and spices – fresh or dried

Healthy fat like extra-virgin olive oil or avocado oil 1 to 2 tablespoons per day for salad dressing or sautéeing The guidelines for the Cleanse are meant to help you see results, but we know everyone has specific needs, and you may need to change the amount of protein you consume or how you reintroduce the eliminated foods back into your diet based on your specific needs. We recommend talking with your Ambassador if you have any questions.

Can I have Life Shake[™] during the Cleanse?

Yes, if you're hungry during the Healthy Cleanse, you can make your shake with ice, water, and frozen fruit and veggies. After the Cleanse, you can blend it with any of your favourite milks or mix-ins.

Can I eat any protein-rich food on the Cleanse?

If you're very hungry and feel like you need more protein, try drinking a Life Shake[™]. If you feel like you need more protein beyond your Life Shake, try 4 ounces of grilled chicken breast or a hard-boiled egg.

Do I take my supplements during the Cleanse? If

you have not already been taking Vitalizer™ or other supplements, it's recommended to wait and start after the Cleanse.

The more effort you put in, the better your results will be! If you follow the Cleanse as directed, you will get amazing results!

ADDITIONAL HEALTHY CLEANSE RESOURCES:

Eat Well Nutrition and Recipe Guide >

<u>FAQ</u> >

Shopping list >

<u>Cleanse flyer</u> >

<u>Cleanse recipes</u> >

For more recipe ideas, head to Shaklee's Naturally blog >

Prep Week

Prep for your experience before your products arrive.

1	Slowly reduce your intake of caffeine. How am I going to do that?	Shop for the Healthy Cleanse grocery staples and fresh foods.
2	Slowly reduce your intake of sugar. How am I going to do that?	
3	Slowly eliminate animal proteins. Some options I prefer:	
4	Slowly eliminate all dairy products. Some options I prefer:	
5	Slowly reduce the intake of alcohol. How am I going to do that?	

Need more Ideas?

Check out our **<u>Eat Well Nutrition and Recipe Guide</u>** for healthy alternatives, variety, and to spark creativity.

Try adding some of our best-selling products like Collagen, NutriFeron®, or Organic Greens Booster to your next order.







If you love your caffeine, Energy Chews are a great alternative. Energy Chews provide a clean burst of energy to help you get that extra edge when you need it most. Each chew contains a scientific blend of caffeine from natural green tea extract, plus L-tyrosine, L-theanine, B vitamins, and vitamin D.



Pro tip

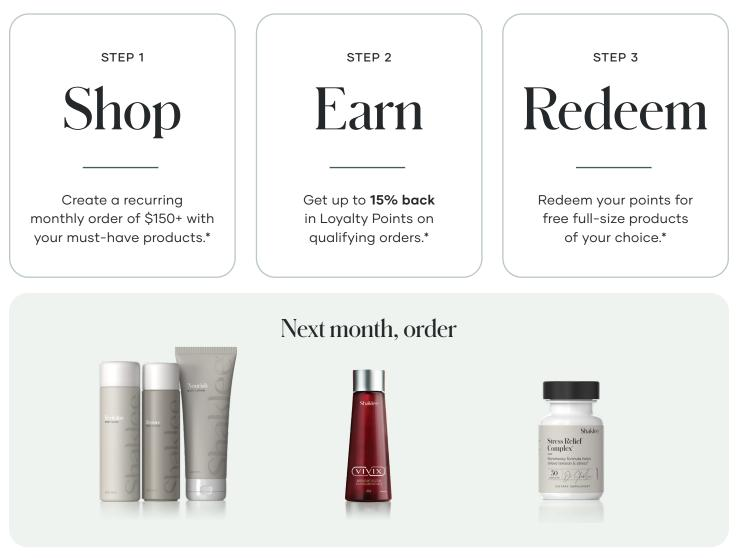
Use your **25 FREE Loyalty Rewards points*** that you received for signing up with Ready Set Wellness toward the products you want to try!

*See full Loyalty Rewards Terms and Conditions at ca.shaklee.com/loyaltyrewards

Why Join Shaklee Loyalty Rewards?

It's simple – get the convenience of having the products you need and want on autoship AND get rewarded for it.

1 Loyalty Point = \$1



For more recipes, visit shaklee.com/healthycleanse

*See full Loyalty Rewards Terms and Conditions at <u>ca.shaklee.com/loyaltyrewards</u>

Week 1 Habit Tracker

Date _____

Healthy Cleanse Week

Daily accountability starts here! Take 3 minutes each day to record your habits and changes.

	MON	TUE	WED	THU	FRI	SAT	SUN
Vitamins							
Life Shake™ (optional)							
Drink 80 oz. of water							
Cleanse-approved diet							
30 minutes of gentle exercise/movement such as walking and stretching							
15 minutes of personal development							
Sleep at least 7 hours							
Complete your Daily Check-In							
TOTAL POINTS							

Week1Daily Check-In Date _____

Your Wellness Diary

Rate yourself 1-10. 1 = very poor, 10 = feeling amazing.

Mental Focus	RATE 1-10	NOTES
Energy Levels		
Mood		
Sleep Quality		
Cravings		
Digestion		
WHAT	OTHER CHA	NGES AND IMPROVEMENTS HAVE YOU NOTICED?

RATE 1-10 NOTES						
Mental Focus						
Energy Levels						
Mood						
Sleep Quality						
Cravings						
Digestion						
WHAT	OTHER CHA	NGES AND IMPROVEMENTS HAVE YOU NOTICED?				

WEDNESDAY							
	RATE 1-10	NOTES					
Mental Focus							
Energy Levels							
Mood							
Sleep Quality							
Cravings							
Digestion							

RATE 1-10 NOTES							
Mental Focus							
Energy Levels							
Mood							
Sleep Quality							
Cravings							
Digestion							
WHAT	OTHER CHA	NGES AND IMPROVEMENTS HAVE YOU NOTICED?					

FRIDAY							
	RATE 1-10	NOTES					
Mental Focus							
Energy Levels							
Mood							
Sleep Quality							
Cravings							
Digestion							

	RATE 1-10	NOTES
Mental Focus		
Energy Levels		
Mood		
Sleep Quality		
Cravings		
Digestion		
WHAT	OTHER CHA	NGES AND IMPROVEMENTS HAVE YOU NOTICED?

SUNDAY							
	RATE 1-10	NOTES					
Mental Focus							
Energy Levels							
Mood							
Sleep Quality							
Cravings							
Digestion							

Week 1 Recap

Take 5 minutes to complete this at the end of each week.

Congratulations! You made it through the Healthy Cleanse! We know it wasn't easy and you should be proud of yourself for accomplishing something this hard. It's a great jump start to a healthier lifestyle. Record your biggest wins and changes.

Your Wins Biggest physical changes felt	How can I continue to work toward my 30-day health goal next week?
Biggest mental changes felt	
Biggest emotional changes felt	 Take a Progress Picture Record your weight and inches on the Weight Tracker on page 10
List three things you're proud of accomplishing or sticking to this week	Ready to start Week 2 on the right track? Plan your meals with our Meal Planner in the Resources section on pages 48-51. Share your results with your Ambassador and let him/her know what is going well and where you need extra support! Remember, he/she wants to help and see you succeed in accomplishing your goals!
3	Feeling amazing? Share your health journey with your friends and on social media. Don't forget to include #ReadySetWellness .

What to Expect in Week 2

Reintroduce eliminated food groups week by week over the next 3 weeks and continue eating LOTS of fruits and veggies. Clean eating is key! You don't have to follow this reintroduction plan exactly, but however you choose to reintroduce foods, do it slowly and take note of how your body reacts to the eliminated foods. This way you'll be able to identify whether any of these foods or ingredients have been creating unfavourable health symptoms for you prior to the Cleanse.

You may feel so good that you decide to reduce or eliminate some foods or ingredients for good!

Clean Protein Sources

LIFE SHAKE 2 scoops = 1 serving

SEEDS

hemp, chia, flaxseed, sunflower, and other seeds

Organic chicken/turkey

Wild-caught fish (salmon especially) and seafood

Organic, pastureraised eggs

> Grass-fed, organic beef

Non-GMO, organic tofu In Week 2, you can add in clean proteins and seeds to your diet.

Start taking your vitamins each day and replace one meal with Life Shake™ if you haven't already!

For fun Shake recipes, check out our **Recipe E-Book**.

Don't miss a beat! Plan out your meals for Week 2 in our <u>Meal Planner</u> provided in the Resources section, (page 48-51).

Check out some ideas for Week 2 recipes in the <u>Eat</u> <u>Well Nutrition and Recipe Guide</u>.

Try adding Collagen to your Life Shake or other favourite drinks. Collagen includes all 9 essential amino acids, 10 g of collagen, and a powerful combination of biotin and vitamin C, to promote healthy skin, hair, nails, and joints.

Food Reintroduction Chart

Use this chart to record how your body reacts to the eliminated foods. Do you get bloated and sluggish when you eat dairy? Does sugar give you more cravings? Does your heart race after you have caffeine? Do you experience brain fog after eating gluten? Be mindful of not only the physical reactions but also the mental and emotional reactions your body has to the reintroduction of each of the six items shown.

FOOD ITEM	DATE REINTRODUCED	HOW DID I FEEL?
Sugar		
Caffeine		
Meat		
Alcohol		
Gluten		

Week 2 Habit Tracker Date

	MON	TUE	WED	THU	FRI	SAT	SUN
Vitamins							
Life Shake™							
Drink 80 oz. of water							
Cleanse-approved diet							
30 minutes of exercise/movement							
Read 10 pages of a personal development book							
Sleep 7 hours or more							
Complete your Daily Check-In							
TOTAL POINTS							

66 Every action you take is a vote for the type of person you want to become." - James Clear

Let your Ambassador know how you did.

Week 2 Daily Check-In Date ____

Your Wellness Diary

Rate yourself 1-10. 1 = very poor, 10 = feeling amazing.

	RATE 1-10	NOTES
Mental Focus		
Energy Levels		
Mood		
Sleep Quality		
Cravings		
Digestion		
WHAT	OTHER CHA	NGES AND IMPROVEMENTS HAVE YOU NOTICED?

Feeling great? Share your results on social media with **#ReadySetWellness**.

	RATE 1-10	NOTES
Mental Focus		
Energy Levels		
Mood		
Sleep Quality		
Cravings		
Digestion		
WHAT	OTHER CHA	NGES AND IMPROVEMENTS HAVE YOU NOTICED?

WEDNESDAY				
	RATE 1-10	NOTES		
Mental Focus				
Energy Levels				
Mood				
Sleep Quality				
Cravings				
Digestion				

	RATE 1-10	NOTES
Mental Focus		
Energy Levels		
Mood		
Sleep Quality		
Cravings		
Digestion		
WHAT	OTHER CHA	NGES AND IMPROVEMENTS HAVE YOU NOTICED?

		FRIDAY
	RATE 1-10	NOTES
Mental Focus		
Energy Levels		
Mood		
Sleep Quality		
Cravings		
Digestion		

	RATE 1-10	NOTES
Mental Focus		
Energy Levels		
Mood		
Sleep Quality		
Cravings		
Digestion		
WHAT	OTHER CHA	NGES AND IMPROVEMENTS HAVE YOU NOTICED?

		SUNDAY
	RATE 1-10	NOTES
Mental Focus		
Energy Levels		
Mood		
Sleep Quality		
Cravings		
Digestion		

Week 2 Recap

Your Wins

Biggest physical changes felt

Biggest mental changes felt

Biggest emotional changes felt

Take a Progress Picture
Record your weight and inches on the Weight Tracker on page 10
Record in your Wellness Diary daily

How can I continue to

work toward my 30-day

health goal next week?

List three things you're proud of accomplishing or sticking to this week

1 _____ 2 _____ 3 _____ Share your results with your Ambassador! Let him/her know what's going well and where you need extra support!

Ready to start Week 3 on the right track? Plan your meals with our Meal Planner in the Resources section on pages 48-51 and check out recipe ideas for Week 3 in the <u>Eat</u> <u>Well Nutrition and Recipe Guide</u>.

What to Expect in Week 3

You've got to nourish in order to flourish. This week continue eating Cleanse-approved foods and clean proteins, then start adding in gluten-free grains.

Continue eating lots of veggies and fruits with every meal. Don't forget to take your vitamins and Life Shake DAILY!

Embrace these grains

AMARANTH

GLUTEN-FREE OATS

NON-GMO CORN

RICE try black, purple, brown, or red varieties GRITS/POLENTA polenta makes a great alternative to pizza crust

MILLET try as a hot breakfast cereal

> QUINOA try it in stir-frys

BUCKWHEAT try with crepes/pancakes TEFF try as a seasoned side dish

GET CREATIVE AND TRY A NEW GRAIN EVERY DAY

Avoid gluten-free packaged/processed foods.

Continue using the food reintroduction chart on page 24.

Limit alcohol to 1 beverage 1-2 days per week. If you don't feel the need to drink, skip drinking altogether!

Week 3 Habit Tracker Date

	MON	TUE	WED	THU	FRI	SAT	SUN
Vitamins							
Life Shake™							
Drink 80 oz. of water							
Cleanse-approved diet							
30 minutes of exercise/movement							
Read 10 pages of a personal development book							
Sleep 7 hours or more							
Complete your Daily Check-In							
TOTAL POINTS							

66 Your body adapts to what you eat. Your mind adapts to what you consume. Your soul adapts to what you love. What you feed yourself today is who you become tomorrow."

– James Clear

Let your Ambassador know how you did.

Week 3 Daily Check-In Date _____

	RATE 1-10	NOTES
Mental Focus		
Energy Levels		
Mood		
Sleep Quality		
Cravings		
Digestion		
WHAT	OTHER CHA	NGES AND IMPROVEMENTS HAVE YOU NOTICED?

	RATE 1-10	NOTES
Mental Focus		
Energy Levels		
Mood		
Sleep Quality		
Cravings		
Digestion		
WHAT	OTHER CHA	NGES AND IMPROVEMENTS HAVE YOU NOTICED?

WEDNESDAY				
	RATE 1-10	NOTES		
Mental Focus				
Energy Levels				
Mood				
Sleep Quality				
Cravings				
Digestion				

	RATE 1-10	NOTES
Mental Focus		
Energy Levels		
Mood		
Sleep Quality		
Cravings		
Digestion		
WHAT	OTHER CHA	NGES AND IMPROVEMENTS HAVE YOU NOTICED?

FRIDAY				
	RATE 1-10	NOTES		
Mental Focus				
Energy Levels				
Mood				
Sleep Quality				
Cravings				
Digestion				

	RATE 1-10	NOTES
Mental Focus		
Energy Levels		
Mood		
Sleep Quality		
Cravings		
Digestion		
WHAT	OTHER CHA	NGES AND IMPROVEMENTS HAVE YOU NOTICED?

SUNDAY				
	RATE 1-10	NOTES		
Mental Focus				
Energy Levels				
Mood				
Sleep Quality				
Cravings				
Digestion				

Week 3 Recap

Your Wins

Biggest physical changes felt

Biggest mental changes felt

Biggest emotional changes felt

Take a Progress Picture
Record your weight and inches on the Weight Tracker on page 10
Record in your Wellness Diary daily

How can I continue to

work toward my 30-day

health goal next week?

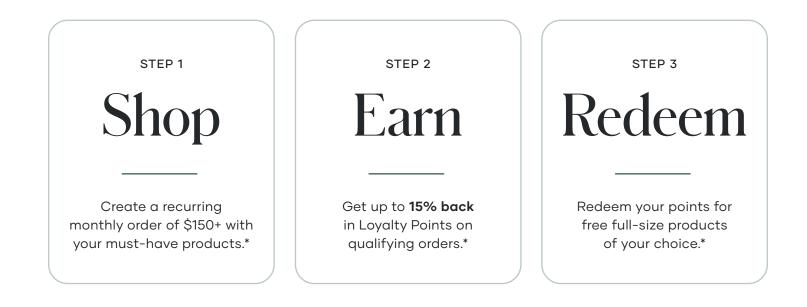
List three things you're proud of accomplishing or sticking to this week

1 _____ 2 _____ 3 _____ Share your results with your Ambassador! Let him/her know what's going well and where you need extra support!

Ready to start Week 4 on the right track? Plan your meals with our Meal Planner in the Resources section on pages 48-51 and check out recipe ideas for Week 4 in the **Eat Well Nutrition and Recipe Guide**. Shipping typically takes about a week, so make sure to place next month's order now to continue your Ready Set Wellness Experience momentum!



If you don't already have a Loyalty Rewards order set up, now is the time! Earn free products and up to 15% back for every \$150+ qualifying order to use toward products of your choice. <u>Learn More</u> >



Remember, you received **25 FREE Loyalty Rewards points** for signing up with your Ready Set Wellness Kit! It's time to try that boost you've been eyeing!

*See full Loyalty Rewards Terms and Conditions at ca.shaklee.com/loyaltyrewards

Prepare for Week 4

Reintroduction week

Continue taking your Life Shake and vitamins daily. Introduce a new food every 2 or more days.

Take note of any bodily responses to reintroduced food and record them here and/or in your **Food Reintroduction Chart** on page 24. If it isn't sitting well or causing gas, bloating, or other issues, remove it.

FOOD ITEM HOW DID I FEEL? NUTS Almonds, cashews, pistachios, walnuts, pecans; shoot for raw or dry roasted (no oil in the ingredients). <u>Serving size</u> = 1/4 cup nuts or 1-2 Tbsp. nut butter. LEGUMES Beans (pinto, black, garbanzo), peas, lentils. Replace 1-2 meats with legumes each week! DAIRY Always organic if possible. Plain yogurt/kefir, no flavoured/unflavoured. Organic cheese or hard cheese, hard/aged = less lactose. WHEAT/GLUTEN Bread, pasta, crackers, cereal. Avoid added sugars in ingredients.

Date

Week 4 Habit Tracker Date _

	MON	TUE	WED	THU	FRI	SAT	SUN
Vitamins							
Life Shake™							
Drink 80 oz. of water							
Cleanse-approved diet							
30 minutes of exercise/movement							
Read 10 pages of a personal development book							
Sleep 7 hours or more							
Complete your Daily Check-In							
TOTAL POINTS							

66 Momentum (Big Mo) is, without doubt, one of the most powerful and enigmatic forces of success."

– Darren Hardy

Let your Ambassador know how you did.

Week 4 Daily Check-In Date _____

	RATE 1-10	NOTES
Mental Focus		
Energy Levels		
Mood		
Sleep Quality		
Cravings		
Digestion		
WHAT	OTHER CHAI	NGES AND IMPROVEMENTS HAVE YOU NOTICED?

	RATE 1-10	NOTES
Mental Focus		
Energy Levels		
Mood		
Sleep Quality		
Cravings		
Digestion		
WHAT	OTHER CHA	NGES AND IMPROVEMENTS HAVE YOU NOTICED?

WEDNESDAY					
	RATE 1-10	NOTES			
Mental Focus					
Energy Levels					
Mood					
Sleep Quality					
Cravings					
Digestion					

WHAT OTHER CHANGES AND IMPROVEMENTS HAVE YOU NOTICED?

	RATE 1-10	NOTES
Mental Focus		
Energy Levels		
Mood		
Sleep Quality		
Cravings		
Digestion		
WHAT	OTHER CHA	NGES AND IMPROVEMENTS HAVE YOU NOTICED?

FRIDAY				
	RATE 1-10	NOTES		
Mental Focus				
Energy Levels				
Mood				
Sleep Quality				
Cravings				
Digestion				

WHAT OTHER CHANGES AND IMPROVEMENTS HAVE YOU NOTICED?

	RATE 1-10	NOTES
Mental Focus		
Energy Levels		
Mood		
Sleep Quality		
Cravings		
Digestion		
WHAT	OTHER CHA	NGES AND IMPROVEMENTS HAVE YOU NOTICED?

SUNDAY					
	RATE 1-10	NOTES			
Mental Focus					
Energy Levels					
Mood					
Sleep Quality					
Cravings					
Digestion					

WHAT OTHER CHANGES AND IMPROVEMENTS HAVE YOU NOTICED?

Week 4 Recap

Your Wins

Biggest physical changes felt

Biggest mental changes felt

Biggest emotional changes felt

Take a Progress Picture
Record your weight and inches on the Weight Tracker on page 10
Record in your Wellness Diary daily

How can I continue to

work toward my 30-day

health goal next week?

List three things you're proud of accomplishing or sticking to this week

 1

 2

 3

Congrats, You Did It!

We hope that you transformed, leveled up your health, and feel amazing!!! Make sure to take your final measurements and complete your final assessment on pages 7-10, and let your Ambassador know how far you have come!

To	p 3 things you're proud o	of
	2	
What's the biggest difference you notice in your health? What habits have you created that you want to continue? How will you do this?		
- Total weight lost:	Total inches	

Your health journey doesn't end here! Make health and nutrition a priority by keeping up your routine every day! Keep the momentum going by continuing your healthy habits and taking your vitamins and Life Shake[™] daily. Explore even more ways to create a healthier life with Shaklee Nutrition, Home, and Beauty products.



If we haven't made a believer out of you in 30 days, we'll give you a full refund, even if the container is empty. **No questions asked.**

Ready Set Share! You're amazing! It's time to celebrate yourself. Share your health journey and improvements with you friends and help them experience optimal health too! Remember to use **#ReadySetWellness.**

If you feel amazing, invite your friends on your wellness journey and help them feel their best!

Date _____

	BREAKFAST	LUNCH	DINNER	SNACKS
MON				
TUE				
WED				
THU				
FRI				
SAT				
SUN				

Date

	BREAKFAST	LUNCH	DINNER	SNACKS
MON				
TUE				
WED				
THU				
FRI				
SAT				
SUN				

Date _____

	BREAKFAST	LUNCH	DINNER	SNACKS
MON				
TUE				
WED				
THU				
FRI				
SAT				
SUN				

Date

	BREAKFAST	LUNCH	DINNER	SNACKS
MON				
TUE				
WED				
THU				
FRI				
SAT				
SUN				



© 2023 Shaklee Canada Inc. Distributed by Shaklee Canada Inc., Oakville, ON L6L 0C4. (6/23)